

Enabling successful return-to-school for Canadian youth following a concussion



Kids Rehabilitation Hospital

INTRODUCTION

HOW CAN YOU BE A CONCUSSION CHAMPION?

1) Build your knowledge

2 Create a supportive and concussion aware school culture

3 Know your role in facilitating and enabling successful return-to-school for students after a concussion

CONCLUSION

PLANNING TOOL

TOOL DEVELOPMENT PROCESS AND INFORMATION

INTRODUCTION

Concussions are a type of traumatic brain injury that can affect many aspects of a youth's life, including school.^{1,2} While it is becoming a requirement for many school boards to develop, maintain and implement concussion <u>policies</u> to support students' return-to-school after a concussion, it is no easy task. **Supporting youth with a concussion upon their return-to-school is a priority and you can help.**

Regardless of your role within the education system, it is important for you to be a **'Concussion Champion'** and support students with a concussion within a school setting.^{1.2} Doing so can help the student feel less anxious and more confident when returning to school.³

This tool will:

- help you understand your role as a Concussion Champion
- provide you with ideas on how to <u>support</u> students with a concussion
- link you to resources to help you build your concussion knowledge
- provide you with a <u>planning</u> <u>tool</u> to identify the steps you are taking to be a Concussion Champion

Who is this tool for?

This tool can be used by:

- School Boards:
- Directors
- Trustees
- Superintendents
- Administrators
- Psychological Services Team
- Social Work Services
- Consultants
- School Administrators:
 - Principals
- Vice Principals
- Teachers
- Coaches
- School Partners:
 - Office Staff
 - School Nurses/ Public Health Nurses
 - Athletic Trainers
- Child and Youth Workers
- Educational Assistants
- Lunch Assistants
- Specialty Operators
- Students
- Families
- School Volunteers
- Healthcare Professionals

Note:

This tool directs you to a range of concussion information and supporting resources. The information and resources shared have been created by various groups, and so you may see different recommendations, messages and language (e.g. return-to-learn vs. return-to-school). The field of pediatric concussion is young, growing and not yet standardized. It is important that from the information and support resources provided in this tool, that you use what works best for you in your school and education system context.



1 | SCHOOLFirst: Enabling successful return-to-school for Canadian youth following a concussion

·

Kids Rehabilitation Hospital

Table of Contante

INTRODUCTION

HOW CAN YOU BE A CONCUSSION CHAMPION?

Build your (1)knowledge

(2 **Create a supportive** and concussion aware school culture

Know your role (3) in facilitating and enabling successful return-to-school for students after a concussion

CONCLUSION

PLANNING TOOL

TOOL DEVELOPMENT PROCESS AND INFORMATION

lable of Contents		
INTRODUCTION	1	
	2	
HOW CAN YOU BE A CONCUSSION CHAMPION?	3	
1 Build your knowledge	4	
What is a concussion?	4	
Concussion recovery and returning to school	5	DOWNLOAD
Student assessment and evaluation	9	
 Concussion policy/protocol: Does your school have one? 	10	Download and save
2 Create a supportive and concussion aware school culture	11	the interactive pdf to access all media links
Get the right people on board	11	
 Provide education for teachers, peers and families 	13	
Engage and empower teachers and staff	14	
Example: Bill Crothers Secondary School	21	SCHOOLFirst
3 Know your role in facilitating and enabling successful		ARTERET
return-to-school for students after a concussion	25	
Concussion Champion roles	25	
 The role of student peers: How to help your student be a good friend to a peer with a concussion 	28	Contraction of the second
The role of healthcare professionals in helping a student return-to-school	29	
CONCLUSION	30	
PLANNING TOOL	31	
TOOL DEVELOPMENT PROCESS AND INFORMATION	32	

INTRODUCTION

HOW CAN YOU BE A CONCUSSION CHAMPION?

1) Build your knowledge

2 Create a supportive and concussion aware school culture

3 Know your role in facilitating and enabling successful return-to-school for students after a concussion

CONCLUSION

PLANNING TOOL

TOOL DEVELOPMENT PROCESS AND INFORMATION

HOW CAN YOU BE A CONCUSSION CHAMPION?

A concussion is a complex injury. Students and their families need support and guidance to help them plan and organize how to reintegrate back into school. To best support the student, everyone in the student's life needs to be a **Concussion Champion**. **The goal of a Concussion Champion is to enable the student to have the best outcome they can as they recover from their concussion, including reintegrating the student back into school activities in a safe and successful way.** This tool provides you with some ideas and resources to help you best support students in your classroom, school or education system. Use the information provided in the three sections and the **planning tool** to take action and be a **Concussion Champion**:



Y

Being a Concussion Champion involves:

- putting the health of students first
- advocating for students with concussion
- educating and building capacity on the importance of supporting students with concussion and the role the education system can play
- ensuring communication between all involved to facilitate the best outcome
- supporting students and their families as they return-to-school
- inspiring and enabling others to be part of the process



Video resource:

Hear from Maddy about the role of a Concussion Champion

INTRODUCTION

HOW CAN YOU BE A CONCUSSION CHAMPION?

1) Build your knowledge

2 Create a supportive and concussion aware school culture

3 Know your role in facilitating and enabling successful return-to-school for students after a concussion

CONCLUSION

PLANNING TOOL

TOOL DEVELOPMENT PROCESS AND INFORMATION

Build your knowledge

What is a concussion? Concussion recovery and returning to school

Student assessment and evaluation Concussion policy/protocol: Does your school have one?

Build your knowledge

What is a concussion?

A concussion is a brain injury that can affect how the brain works. Concussions may happen because of a hit to the head, face, neck or somewhere else on the body.⁴ When a hit takes place, the brain moves or jiggles inside the skull. If it moves hard enough, the brain can become injured. This can make the brain and body work and feel different, and can affect how a person performs in all areas of life including at school.⁵

Not everyone reacts to a concussion in the same way. For some people, concussions heal quickly and for others, the road to recovery is longer.⁵ Whether a short or long recovery, all students can benefit from support from those involved in their lives.

As a *Concussion Champion,* it is important for you to know about concussions and how it impacts students.



Video resource:

Hear from Dr. Mike Evans about concussion WATCH THIS! management and return-to-learn Here are some helpful websites with concussion information that you can check out:

- <u>CanChild</u>
- <u>Centers for Disease Control and</u> <u>Prevention: HEADS UP program</u>
- <u>Concussion Awareness Training</u> <u>Tool (CATT)</u>
- <u>Concussions Ontario</u>
- <u>Concussion Centre:</u> <u>Holland Bloorview Kids</u> <u>Rehabilitation Hospital</u>
- Montreal Children's Hospital
- Parachute Canada

Remember

As a **Concussion Champion**, it is important for you to continually monitor and respond to students' evolving concussion recovery and needs. This includes progression and potential setbacks.



Did you know?

You do not need to lose consciousness to have a concussion.⁴

You can experience different types of signs and symptoms⁴ after a concussion:

- physical (e.g. headaches, nausea, dizziness)
- cognitive (e.g. difficulty concentrating or remembering, fogginess, slowed thinking)
- emotional/behavioural (e.g. anxiety, sadness, irritability)
- sleep (sleeping more or less than usual, difficulty falling and staying asleep)

These symptoms can impact how a student performs at school.

Most concussions in youth resolve within 1 month, however 30% of youth will take longer to recover.⁶



Video resource:

Listen to Maddy as she talks about what it is like to have a concussion at school

Holland Bloorview **Kids Rehabilitation Hospital**

Build vour knowledge

What is a concussion?

Concussion recovery and returning to school Student assessment and evaluation

Concussion policy/protocol: Does your school have one?

INTRODUCTION

HOW CAN YOU BE A CONCUSSION CHAMPION?

Build your 1 knowledge

Create a supportive and concussion aware school culture

Know your role 3 in facilitating and enabling successful return-to-school for students after a concussion

CONCLUSION

PLANNING TOOL

TOOL DEVELOPMENT PROCESS AND **INFORMATION**

Concussion recovery and returning to school

Everyone's experience with concussion is different. How a person recovers from a concussion and the type of support and care they need may vary in order to optimally help them return to daily life, including school.⁵ Returning to school and being able to handle the demands of schoolbased activities must take place before returning to play or sports. Returning to school and play are gradual processes.

As a **Concussion Champion**, it is important for you to focus on developing and implementing the right educational supports for the student in a way that aligns with the recommendations made by their doctor and/or healthcare team.

Students may have setbacks during their recovery. As a result, they require ongoing monitoring and support. Understanding that students may require more and/or different supports at different times can go a long way. This can help students participate in school activities to the best of their abilities without provoking symptoms at each stage of recovery. Differentiated support allows students to participate to the best

of their abilities during recovery. Providing support at school can include modifying the environment, adapting approaches to instruction and exploring alternative methods for assessment and evaluation. An example of the type of supports that you can offer to a student with a concussion can be found in Table 1.

Remember

If you add a new activity or support for the student, carefully monitor them. Assess the success of what was changed and/or the impact on their symptoms. Make a plan with the student to best meet their changing needs.

Need resources to help guide the return-toschool process for students? See Figure 1 for an example of a tool that you can use.

An important note!

Before a student returns to sports or risky activities, they should have:

- 1. Returned to school and be able to handle the full academic workload;
- 2.Completed a return-toplay protocol; and
- 3. Received medical clearance
- For more information, see **OPHEA** and Parachute Canada's Return-to-School and Return-to-Play stages
- as an example of a resource to guide you through this process.

Try this

WATCH THIS!

Parachute Canada has a 'Concussion Guide for Teachers' to help support students through the return-to-school process after a concussion.

Video resource:

Tune in to Maddy as she shares how her teachers made it easier for her to come back to school after her concussion

Kids Rehabilitation Hospital

INTRODUCTION

HOW CAN YOU BE A CONCUSSION CHAMPION?

Build your knowledge

Create a supportive and concussion aware school culture

Know your role 3 in facilitating and enabling successful return-to-school for students after a concussion

CONCLUSION

PLANNING TOOL

TOOL DEVELOPMENT PROCESS AND INFORMATION

Build vour knowledge

and distractions (e.g. library)

Offer preferential seating

(e.g. front of class)

□ Allow nutrition breaks

(e.g. snack, water)

to minimize distractions

Reduce audio/visual stimuli

(e.g. move the student away

from windows, dim lights,

reduce background noise)

Allow the student to wear

aides to reduce light and

phones, sunglasses, hat)

□ Allow the student to work

transition between classes

with a partner

assemblies

in a quiet room

Provide extra time for

Excuse the student from

noise (e.g. ear-plugs, head-

What is a concussion?

Concussion recovery and returning to school

Student assessment and evaluation

Concussion policy/protocol: Does your school have one?

Table 1. Examples of classroom supports for students with concussion

Instruction

- Provide alternatives for screen-based instruction
- Chunk and breakdown tasks so that they are smaller and manageable (provide support as needed)
- Provide breaks (as needed) when moving from task to task
- Provide short and concise written instructions
- Have the student write instructions down step-by-step or repeat the instructions in their own words (for clarity)
- Use colour coding and/or highlighting to emphasize key pieces of information
- □ Monitor participation in group work
- □ Provide print-outs instead of note-taking
- Provide copies of missed notes from peers
- Allow students to use online platforms (e.g. Google) to access lessons
- Provide opportunities to get extra help
- Limit the amount of materials on the student's desk

Assessment and evaluation

- □ Provide an agenda or planner to help with organization and keeping track of assignments, tests and due dates
- Encourage the student to use "to-do" lists and checklists
- □ Have the student record daily homework assignments
- □ Limit the amount of homework
- □ Help the student to prioritize tasks
- Extend deadlines for assignments
- □ Stop testing or evaluating the student until appropriate
- Provide extra time (as needed) for assessments and evaluations
- Offer an alternate, guiet workspace for test taking or assignment completion
- □ Allow the student to use fact sheets on tests
- □ Offer the option of multiple-choice and open-book tests (rather than short answer or essay)
- □ Provide options for completing assignments (e.g. oral vs. written responses)
- □ Weight the assessments differently

The content provided in this table has been adapted from the York Region District School Board and Nationwide Children's Hospital.

Note:

Not all students will require all of the above classroom supports. The classroom supports that the student needs will depend on their symptoms and what supports enable them to participate in school-based activities.

Make a list of supports you think will work best in your classroom and try them out! Meet with other teachers to share strategies. Student populations and school resources vary, and so strategies developed specific to the local school and student context are important for successful return-to-school management.

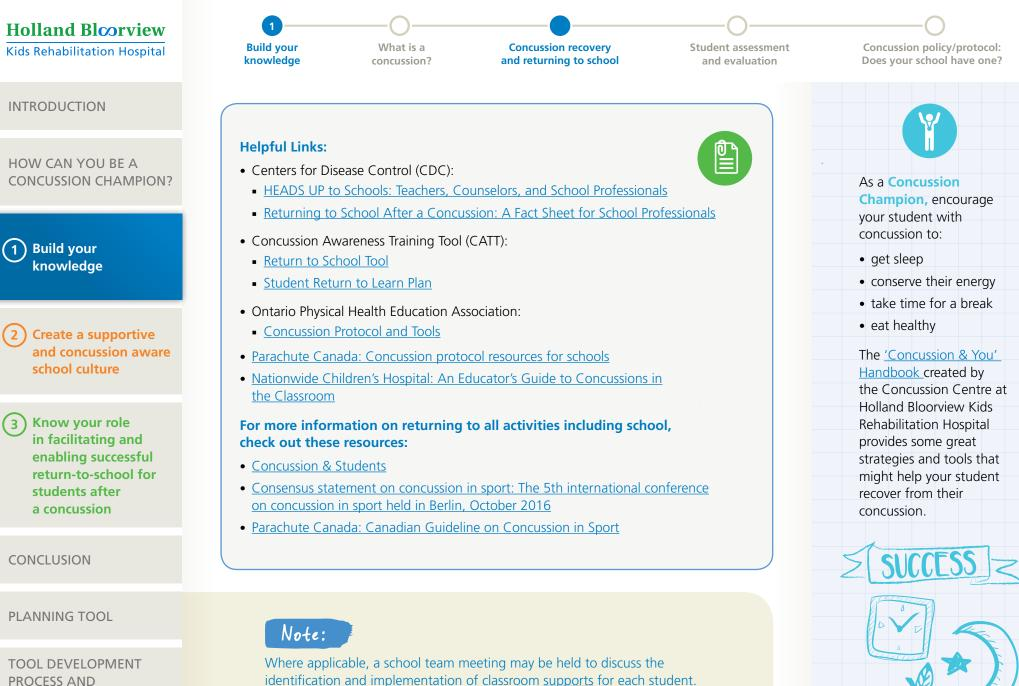
6 SCHOOLFirst: Enabling successful return-to-school for Canadian youth following a concussion

Allow the student to rest





Environment Provide an alternate workspace with less noise



identification and implementation of classroom <u>supports</u> for each student Steps may be taken to develop and implement an informal individualized education plan if necessary.

INFORMATION



INTRODUCTION

HOW CAN YOU BE A CONCUSSION CHAMPION?

Build your knowledge

Create a supportive and concussion aware school culture

3 **Know your role** in facilitating and enabling successful return-to-school for students after a concussion

CONCLUSION

PLANNING TOOL

TOOL DEVELOPMENT **PROCESS AND INFORMATION**



Contact school to

School attendance

Tolerates 30 min. of

cognitive activity,

introduce school

work at home

Note: A student is tolerating an activity if symptoms are not exacerbated.

Gradually add cognitive activity

including school work at home

plan.

No:

Sports

Work

rest cognitive activity: Gradually increase Basic board games, crafts, talk on phone Activities that do not increase heart rate or breaks. break a sweat

Limit/Avoid: Computer, TV, texting, video games, reading

- No:
- School work Sports
- Work

Rest

· Driving until cleared by a health care

professional

When symptoms start

to improve OR after

resting for 2 days max,

BEGIN STAGE 2

cognitive activity up to Introduce school work. 30 min. Take frequent **Prior activities plus:** · School work as per Prior activities plus: Return to School plan • Reading, TV, drawing Communicate with • Limited peer contact school on student's and social networking

progression. create Return to School

tolerated:

Tolerates 60 min. of

school work in two 30

min. intervals,

BEGIN STAGE 3

homework, testing, sports, assemblies, field trips Communicate with

plan

No:

school on student's

School work only

Tolerates 120 min. of

cognitive activity in

30-45 min. intervals.

BEGIN STAGE 4

progression.

at school

STAGE 3:

Back to school

Part-time school

with maximum

accommodations.

Prior activities plus:

School work at school

P.E., physical activity

at lunch/recess,

as per Return to School

part-time

No: · P.E., physical activity at lunch/recess, sports, standardized testing

Decrease

min./day

adaptations

standardized testing **Communicate with** school on student's progression.

Increase school

work, introduce

decrease learning

accommodations

Tolerates 240 min. of

cognitive activity in

homework,

STAGE 4:

Part-time school

time with moderate

Prior activities plus:

accommodations

Homework – up to 30

Classroom testing with

Increase time at school

accommodations.

Increase school

Work up to full

AT SCHOOL

STAGE 5:

Full-time school

Full days at

school, minimal

accommodations.

Prior activities plus:

accommodations

Increase homework to

Limit routine testing to

one test per day with

P.E., physical activity at

lunch/recess, sports,

days at school,

minimal learning

accommodations

Start to eliminate

60 min./day

adaptations

No:

45-60 min. intervals. accommodations focus on **BEGIN STAGE 5 BEGIN STAGE 6 RETURN TO SPORT**

Tolerates school full-

time with no learning

Adapted from the Return to Learn protocol by G.F. Strong School Program (Vancouver School Board), Adolescent and Young Adult Program, G.F. Strong Rehabilitation Centre.

www.cattonline.com

© BCIRPU. All rights reserved | Version 11: Updated December 2017



BC INJURY research and prevention unit

Return to School

protocol completed;

STAGE 6:

Full-time school

Full days at school,

accommodations.

Attend all classes

Full extracurricular

• full participation in P.E.

or sports until Return

completed and written

to Sport protocol

medical clearance

Full academic load

All homework

involvement

All testing

provided

No:

no learning

Try this

Need some tools to help you plan the return-to-school process?

Check out these tools:

- CATT: Student Return to Learn Plan
- Nationwide Children's Hospital: Educator's Guide to Concussion in the Classroom



INTRODUCTION

HOW CAN YOU BE A CONCUSSION CHAMPION?

1) Build your knowledge

2 Create a supportive and concussion aware school culture

3 Know your role in facilitating and enabling successful return-to-school for students after a concussion

CONCLUSION

PLANNING TOOL

TOOL DEVELOPMENT PROCESS AND INFORMATION

Student assessment and evaluation

What is a

concussion?

Build vour

knowledge

As a **Concussion Champion**, it is important to recognize that a different approach may be needed to support students with their assessment and evaluation post-concussion. While the principal (or designate) leads the team collaboration and confirms the approach to be taken, here are some points for you to consider in supporting a student's assessment after their concussion:

- □ Prioritize the student's return to full academic participation before full athletic participation
- □ Recognize that the student is returning to full-time current studies while also catching up on missed work
- Collaborate with the student, parent(s), teacher(s) and administrator(s) to determine reasonable expectations
- Determine what alternative formats to assessment and evaluation are possible and what evidence needs to be demonstrated (conversation, observation or product) to meet the overall expectation
- Develop a schedule or calendar outlining incomplete work/assessments to help create a transparent team strategy
- Monitor the student during their re-introduction to assessment and re-evaluate the plan as needed
- Coordinate a school team meeting (if needed) to discuss workload, support and accommodations
- Request medical documentation (if appropriate) to support more extensive accommodations
- □ Provide letters of mitigating circumstance for post-secondary applicants

Concussion recovery


and returning to school



Student assessment

and evaluation

Concussion policy/protocol: Does your school have one?





Listen to Maddy talk about how she received accommodations for her concussion during exam time



Build vour knowledge

What is a concussion?

Concussion recovery and returning to school Student assessment and evaluation

Concussion policy/protocol: Does your school have one?

INTRODUCTION

HOW CAN YOU BE A CONCUSSION CHAMPION?

Build your knowledge

Create a supportive and concussion aware school culture

Know your role 3 in facilitating and enabling successful return-to-school for students after a concussion

CONCLUSION

PLANNING TOOL

TOOL DEVELOPMENT PROCESS AND INFORMATION

Use this flow chart to help you find out if your school or school board has a concussion policy and/or protocol.

Concussion policy/protocol: Does your school have one?

Many schools are being mandated to develop, maintain and implement concussion policies. Concussion policies provide guiding principles that inform decision making regarding concussion

practices in the school. These guiding principles are implemented as a protocol. Protocols identify

what to do when a student has a concussion, when these steps should be taken and who can help.



Does your school have a concussion policy and/or protocol in place?

- Become familiar with the policy/protocol and how to use it in your school context.
- Speak to others in your school that have used this policy/protocol and learn from their experiences.
- Once familiar with the policy/protocol, start using it!



• Not sure if your school board or school has a concussion policy/protocol? Ask your principal or school administrator!



Looking for guidance on how to create a concussion policy or protocol? Here are some resources that miaht help:

- Parachute Canada: Sample school board concussion policy template
- Parachute Canada: Pan-Canadian harmonized school concussion protocol template

Holland Bloorview **Kids Rehabilitation Hospital**

INTRODUCTION

HOW CAN YOU BE A CONCUSSION CHAMPION?

Build your knowledge

Create a supportive and concussion aware school culture

Know your role 3 in facilitating and enabling successful return-to-school for students after a concussion

CONCLUSION

PLANNING TOOL

TOOL DEVELOPMENT **PROCESS AND INFORMATION**



Get the right

people on board

Provide education for

teachers, peers and families

Having a school culture that is concussion aware and supportive involves putting processes in place that prioritize the needs of the student. This is essential to supporting students who have had a concussion. Everyone plays a <u>role</u> in helping to create a safe and supportive environment to enable students to return-to-school after a concussion.

Explore some of the ideas presented below and consider how you can help build a school environment that is concussion aware and supportive:

1.Get the right people on board

Create a supportive and

concussion aware school culture

- Approach your school's principal and/or administration to work together towards a more aware and supportive school environment.
- □ With your principal and/or administration, identify individuals in your school who are passionate about concussion and want to help students. This could be a teacher, school coach or guidance counsellor.

□ A team approach to helping students with concussion is key.

- Take an interdisciplinary approach by engaging students, families and school personnel to help with problem solving.
- Create a concussion committee which meets on a regular basis and whose goal is to create a concussion supportive culture. Don't forget to engage families, student peers and expertise from the healthcare community.
- Leverage the parent and student councils to have a collaborative voice in fostering and supporting concussion management.
- □ Identify a **central point-person** within the school for the student as part of the reintegration process. Interacting with many different individuals to get the help and support they need can be stressful and confusing for the student. Having a central point-person to help them can be a good strategy.

It is important for the school principal and administration to be aware of the seriousness of concussion and to reinforce support for students. A principal can:

Engage and empower

teachers and staff

Example

- Support the identification of a central point-person (or a group of people/committee) to take a leadership role in helping students with concussion return-to-school in a safe way
- Authorize assessment/evaluation accommodations throughout the student's recovery process



INTRODUCTION

HOW CAN YOU BE A CONCUSSION CHAMPION?

1) Build your knowledge

2 Create a supportive and concussion aware school culture

3 Know your role in facilitating and enabling successful return-to-school for students after a concussion

CONCLUSION

PLANNING TOOL

TOOL DEVELOPMENT PROCESS AND INFORMATION



Get the right people on board Provide education for teachers, peers and families



Example

Getting the right people on board: The role of a central point-person

A central point-person is someone who can provide reliable centralized support for students who may experience an increase in symptoms during the school day or who may need to problem solve and strategize about workload and team communication. Whether it be the guidance counsellor, an administrator or a homeroom teacher, it is good to have someone who can monitor the student closely and check-in with them. Identifying a central point-person within the school for the student as part of the reintegration process is a strategy that can be very helpful. As a **Concussion Champion**, you might be that central point-person or help to identify who that person is

A central point-person:

for the student.

- Meets with the student on their first day back to school from their concussion
- □ Connects with the student's teacher(s) on a regular basis to provide and receive updates. Communication with the student's teacher(s) may be more frequent at the beginning of the return-to-school process, with less contact needed as the student progresses
- Communicates with the student, teacher(s), families and sometimes medical personnel (where appropriate)
- Ensures conversations are started between the student and teachers regarding <u>supports</u> and needs
- Advocates for the student on their behalf (with other teachers, school staff, students and families)
- Helps the student self-advocate (with other teachers, school staff, students and families)



Try this

Try using this <u>sample email template</u> to communicate a students' concussion diagnosis and needs to other educators engaging with the student.



Video resource:

Hear Maddy talk about the importance of her central point-person

Kids Rehabilitation Hospital

INTRODUCTION

HOW CAN YOU BE A CONCUSSION CHAMPION?

Build your knowledge

Create a supportive and concussion aware school culture

Know your role 3 in facilitating and enabling successful return-to-school for students after a concussion

CONCLUSION

PLANNING TOOL

TOOL DEVELOPMENT PROCESS AND INFORMATION



Student peers

Example

2. Provide education for teachers, peers and families

 When providing concussion education opportunities, it is important to identify the knowledge needs of the individuals. Education provides an opportunity for others to understand what a concussion is, recognize when someone has a concussion and how to provide the right support. Education can happen in many ways. Here are some things you can try:

be covered and/or shared.

Administrators, tweachers and school staff

- □ Invite a concussion expert from a local university, hospital or medical clinic to the school to deliver an education session. This could take place on a professional development (PD) day or at a monthly staff meeting.
- Provide education sessions. This could involve inviting a concussion expert to offer a modified education session or providing a link to a concussion education webinar.
- Explore existing online training tools made for school professionals (e.g. CATT: Concussion Toolkit for School Professionals).

Try this

Reach out to department heads (e.g. Health and Physical Education) to determine if there are any curriculum links where concussion information can

□ Have a student assembly at the beginning of the school year. Bring in a concussion expert to speak at the assembly.

Place concussion information on the school website.

□ Have students create projects with a focus on concussion.

Use the school's social media outlets such as Twitter or Facebook to share concussion information.

Create a concussion resource board or information corner in the school library or guidance centre.

Create a student committee dedicated to raising concussion awareness throughout the school.

Families

- □ Host an information evening/Town Hall meeting.
- □ Invite a concussion expert to provide education.
- □ Highlight concussion information and facts using the school's family focused communication tools (e.g. Facebook).
- □ Place concussion information on the school website and let families know where to find it.

Here are some sample lesson plans you can try to build concussion into your curriculum:

 Kids Health in the classroom (grades 3-5; grades 6-8; grades 9-12)

Try using OPHEA and Parachute's concussion awareness checklist to help plan and track the delivery of education and resources



INTRODUCTION

HOW CAN YOU BE A CONCUSSION CHAMPION?

1) Build your knowledge

2) Create a supportive and concussion aware school culture

3 Know your role in facilitating and enabling successful return-to-school for students after a concussion

CONCLUSION

PLANNING TOOL

TOOL DEVELOPMENT PROCESS AND INFORMATION



Get the right people on board

Provide education for teachers, peers and families

Engage and empower teachers and staff

Example



3. Engage and empower teachers and staff

- Teachers are critical facilitators and evaluators of student reintegration. They observe students on a daily basis, check-in informally with students about workload and symptoms, and often meet with the appropriate members of the student support team to discuss and plan for appropriate school activity and <u>supports</u> for the student throughout their recovery after a concussion.
- It is important for teachers to have access to ongoing concussion education opportunities. This will allow them to:
- engage in ongoing professional learning to help strengthen their role as a **Concussion Champion**
- share their knowledge with students to help them become more aware of what it means to have a concussion and the impact on life
- integrate their concussion knowledge into curriculum across grades and subject areas
- Designing and implementing appropriate teaching and assessment strategies that correspond with students' stage of concussion recovery is essential and will foster a supported reintegration process.
- Collaborating and communicating is key to ensuring school team support and coordination.
- Using a **strengths-based** approach to guide conversations can empower teachers and staff to optimally support students following a concussion.

What is a strengths-based approach?

Strengths-based approaches focus on an individual's strengths rather than deficits. Emphasis is placed on looking for solutions and resources, and focusing on what is working rather than what needs to be 'fixed' or what is not working.²



Kids Rehabilitation Hospital

Create a supportive and Get the right Provide education for teachers, peers and families concussion aware school culture people on board

Engage and empower teachers and staff

Example



INTRODUCTION

HOW CAN YOU BE A CONCUSSION CHAMPION?

Build your knowledge

Create a supportive and concussion aware school culture

Know your role 3 in facilitating and enabling successful return-to-school for students after a concussion

CONCLUSION

PLANNING TOOL

TOOL DEVELOPMENT PROCESS AND INFORMATION

Supporting students' return-to-school: The role of solution-focused coaching

A concussion is an evolving injury. Regular conversations with the student can be useful. A student might not be able to articulate their thoughts, feelings or needs, or practically speak with teachers or administrators on a daily basis. Using a strengths-based approach to having conversations with the student can be helpful. One strengths-based approach is solution-focused coaching.

In a solution-focused coaching

conversation, the student is supported to think about what they want (rather than what they don't want), what is working (rather than what is not working), what they can do (rather than what they can't do), and what ideas they already have for how to make things better.⁸

Solution-focused coaching can be helpful for teachers supporting students returning to school after their concussion because it is:

Individualized



Students are supported to find solutions and strategies that work for them. Although there are many commonalities among students who are returning to school after a concussion, each student will have different symptoms, unique family and school circumstances, their own preferences, and thoughts and feelings on what is important to them.

Empowering



Students are supported to identify their own solutions and take ownership of their own successes.

Possibilityoriented



Students with concussion already know what they can't do, and thinking and talking about that can be disheartening. Solutionfocused coaching supports students to identify what they can do, which can help students feel hopeful and optimistic.

litation Hospital Create a supportive and concussion aware school culture

INTRODUCTION

HOW CAN YOU BE A CONCUSSION CHAMPION?

1 Build your knowledge

2 Create a supportive and concussion aware school culture

3 Know your role in facilitating and enabling successful return-to-school for students after a concussion

CONCLUSION

PLANNING TOOL

TOOL DEVELOPMENT PROCESS AND INFORMATION

can vary from individ	th a student on a daily basis i	is ideal, it may not be practical and se approaches as appropriate and	Example
Try this1Think about using some of these solution-focused coaching tips as you 	Ask questions about what the student wants rather than what they don't want	 "What are your best hopes for your to-school?" "What would make today a manage 	
	Ask questions about what has worked for the student in the past	 "Think back to a recent time when the bit more manageable. What were y doing that helped make it manage "You had a good day yesterday. Whe others do to make it a good day?" 	you or others able?"
	Use powerful compliments that amplify the student's strengths, resources and ideas	 "I am so impressed at how hard you trying. It tells me you are mature an education 'seriously'." "Wow, it sounds like your brother is important support person for you "That was a great idea you had abo front in math class." 	nd take your a really "
4	Ask questions that pull out details of how students and others have helped	 "How did you do that?" "What did your mom do that was h	elpful?"
5	Ask questions that highlight how the student is coping, despite their difficulties	 "Considering what you're dealing w what keeps you strong?" "How have you been managing?" 	/ith,

Holland Bloorview		et the right ple on board Provide education for teachers, peers and families Engage and empower teachers and staff	
INTRODUCTION		tion started using solution-focused coaching?	
HOW CAN YOU BE A CONCUSSION CHAMPION?	Here is a sample conversation you can Elements of a solution-focused coaching conversation	n try: Example of the solution-focused coaching conversation	
1 Build your knowledge	Contracting: The teacher and student agree on what to talk about based on the student's priorities.	Teacher: So, what's going to be most helpful for you today? Student: I'm having a hard time focusing in class. It's loud and I get headaches and I can't pay attention so I just want to put my head down and then I miss what you are talking about.	
2 Create a supportive and concussion aware school culture	The student can express what is important to them; the teacher and student have an agreed- upon starting point for their conversation.	Teacher: So if we came up with some strategies to help you focus, would that be helpful? Student: Sure.	
3 Know your role in facilitating and enabling successful return-to-school for students after a concussion	Exploring the preferred future: The teacher asks questions to support the student to think about what will be different when things	Teacher: Suppose tomorrow you had a good day and you were able to focus in class, what would be different? Student: I would know what you were talking about, so I wouldn't be so confused. Teacher: And what difference would that make? Student: I wouldn't feel as babied as as fructured all the time.	
CONCLUSION	are better. The student generates their own vision of what they want	 Student: I wouldn't feel so behind or so frustrated all the time. Teacher: What would you be feeling instead? Student: I don't know. I guess calm and on top of my work. 	
PLANNING TOOL	to be different, based on what's important to them. This makes it easier to see that positive	Teacher: Who else would notice a difference? Student: Maybe my parents.	
TOOL DEVELOPMENT PROCESS AND INFORMATION	change is possible.	change is possible. Teacher: What would they notice? Student: That I can stay at school in my room all afternoon.	Teacher: What would they notice? Student: That I can stay at school longer and that I don't come home and just crash in my room all afternoon. Teacher: What else?
		Student: I wouldn't be getting upset and feeling overwhelmed with school.	

Holland Bloorview **Kids Rehabilitation Hospital**

Create a supportive and Get the right people on board concussion aware school culture

Provide education for teachers, peers and families Example

INTRODUCTION

HOW CAN YOU BE A **CONCUSSION CHAMPION?**

Build your knowledge

Create a supportive and concussion aware school culture

Know your role 3 in facilitating and enabling successful return-to-school for students after a concussion

CONCLUSION

PLANNING TOOL

TOOL DEVELOPMENT **PROCESS AND INFORMATION**

Elements of a solution-focused Example of the solution-focused coaching conversation coaching conversation

Exploring precursors:

The teacher asks questions to support the student to identify past successes, when things were already a bit closer to what they want.

The student identifies their existing strengths, resources and ideas.

Ideas and strategies that have worked in the past begin to emerge.

Teacher: Think back to a recent time when you were feeling a little more calm and on top of your work. What was happening then?

Student: Last week wasn't too bad. I actually paid attention in English and got my work done.

Teacher: Wow! How did you do that?

Student: It wasn't as loud in class that day, so it wasn't too overwhelming.

Teacher: Let's say on a scale from 10 to 1, where 10 is you're doing really well and 1 is the opposite, where are you now?

Student: I'm at about a 3.

Teacher: How did you get to be a 3 and not lower?

Student: It's been helpful that some teachers let me go to the library if I need some quiet. **Teacher:** What else helps you be a 3?

Student: Sitting in the front row closer to the teacher so that I can focus more in class. Teacher: Good. I'm glad that's helping. What else?

Student: Knowing I can have extra time for tests and homework takes some of the pressure off.



Kids Rehabilitation Hospital





HOW CAN YOU BE A CONCUSSION CHAMPION?

Build your knowledge

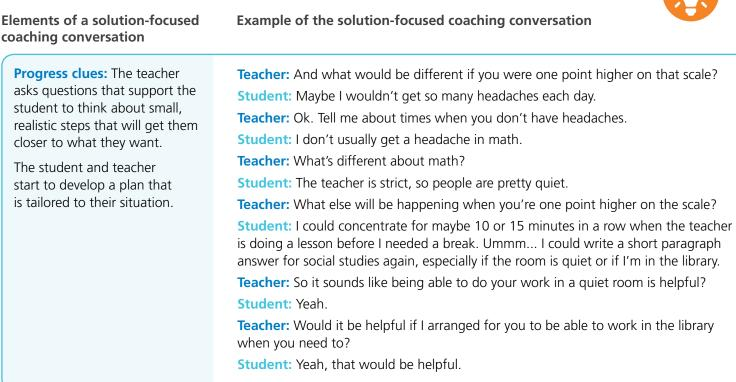
Create a supportive and concussion aware school culture

Know your role 3 in facilitating and enabling successful return-to-school for students after a concussion

CONCLUSION

PLANNING TOOL

TOOL DEVELOPMENT **PROCESS AND INFORMATION**





Kids Rehabilitation Hospital

Create a supportive and concussion aware school culture

Get the right people on board

Provide education for teachers, peers and families **Engage and empower** teachers and staff

Example



INTRODUCTION

HOW CAN YOU BE A CONCUSSION CHAMPION?

Build your knowledge

Create a supportive and concussion aware school culture

Know your role 3 in facilitating and enabling successful return-to-school for students after a concussion

CONCLUSION

PLANNING TOOL

TOOL DEVELOPMENT PROCESS AND **INFORMATION**

Try this

Scaling questions

Scaling questions are useful to get a sense of what someone is already doing to help themselves, and what could be helpful in supporting them to feel even better. Scaling questions have 3 parts to them:

- Ask where the student is at now. on a scale from 1 to 10, where 10 is they are doing really well and 1 is the opposite;
- Ask how they got there what are they or others doing that helped get them to that number; and
- Ask what would be happening if they were one number higher on the scale



Teacher: Let's say on a scale from 1 to 10, where 10 is you're doing really well and 1 is the opposite, where are you now?

Student: I'm at about a 3.

Teacher: How did you get to be a 3 and not lower?

Student: It's been helpful that I can go to the library if I need some quiet.

Teacher: What else helps you be a 3?

Student: Sitting in the front row closer to the teacher so that I can focus more in class.

Teacher: Good. I'm glad that's helping. What else?

Student: Knowing I can have extra time for tests and homework takes some of the pressure off.

Teacher: Good. What would help you be one step higher on the scale?

Student: Not all the teachers let me change seats or give me extra time. If they would let me do this stuff too then I wouldn't already have a headache by the time I got to English.

Note:

Here you can see how scaling questions were able to draw out current successful strategies for this student (e.g. going to the library, changing seats, having extra time for tests and homework). The questions were also able to draw out ideas for new areas where change could be helpful (e.g. teachers working together to consistently provide the accommodations required for success).



Create a supportive and concussion aware school culture Get the right people on board

Provide education for teachers, peers and families

Engage and empower teachers and staff

Example

INTRODUCTION

HOW CAN YOU BE A CONCUSSION CHAMPION?

1) Build your knowledge

2 Create a supportive and concussion aware school culture

3 Know your role in facilitating and enabling successful return-to-school for students after a concussion

CONCLUSION

PLANNING TOOL

TOOL DEVELOPMENT PROCESS AND INFORMATION



Example: Bill Crothers Secondary School

When the doors of <u>Bill Crothers Secondary</u> <u>School</u> – a unique publicly-funded sportfocused high school in York Region – opened in September 2007, the teachers and administrators recognized that a lot of students were experiencing concussions.

There are approximately 1,500 students at Bill Crothers S.S. and as part of their application to the school, all must demonstrate a connection to sport. Youth play on sports teams at school as well as outside school, and so they have a much higher incidence of concussion. More than 100 students are medically diagnosed with concussions each year, and the number being reported is growing.

In 2007, not all students would report their concussions because there was no formal process or protocol in place. Then-principal Becky Green, and head of Guidance and Career education, Pauline King-Taylor, looked at each other and said, "How are we going to handle all these concussions?" So they started a committee to develop their own local school concussion protocol.

Becky Green is now a superintendent in the York Region District School Board (YRDSB), as well as a passionate concussion champion. As Bill Crothers S.S. Principal at the time, Becky involved the school with a research study led by Dr. James Carson, to examine how teachers and administrators could accommodate school reintegration and learning so kids could participate without aggravating their symptoms. The committee recognized that students recovering from concussion faced physical, cognitive and emotional challenges – these were not wellunderstood or visible, but students needed to be supported and accommodated.

The committee created a concussion protocol, based on research guidelines and best practice. The Bill Crothers S.S. "Green Folder" established team communication regarding student progression, accommodations required and collaborative communication to support students in crisis (whether they needed to wear sunglasses in class or not look at a computer screen, etc.).

The Bill Crothers S.S. concussion protocol was so impressive and successful that it was later adapted into a board-wide protocol for all YRDSB schools to follow.



INTRODUCTION

HOW CAN YOU BE A CONCUSSION CHAMPION?

1) Build your knowledge

2) Create a supportive and concussion aware school culture

3)	Know your role
	in facilitating and
	enabling successful
	return-to-school for
	students after
	a concussion

CONCLUSION

PLANNING TOOL

TOOL DEVELOPMENT PROCESS AND INFORMATION



What is the Green Folder?

The Green Folder incorporates a package of documents and a series of steps (see below) to help youth return-to-school after a concussion.

Green Folder documents:

"Recognizing and monitoring symptoms during concussion recovery"

• Resource for students and parents to self-monitor a concussion. Lists and explains physical, cognitive and emotional symptoms.

"Student tracking for concussion management protocol"

• Medical professional signs to say that a concussion has been diagnosed; parent signs to says they understand their child is on concussion management protocol; eventually medical professional signs to say the student is no longer experiencing concussion symptoms.

"Return-to-learn protocol"

• Explains the stages of recovery and what to do at each stage and when to return-to-school. Medical signature to return-to-school.

"Return-to-physical activity protocol"

• Lists and explains the stages of concussion and when to do what. Medical signature to return to physical activity without restriction.

"Guidelines for students during the concussion management protocol of concussion recovery"

• Chart explaining what to do at each stage for students, parents and teachers.

"Summary of in-school accommodations for students recovering from concussion"

• Lists checkboxes for accommodations the student may require in their environment, physical activity, instruction, assessment and evaluation.

Green Folder process:

Step 1: Upon return-to-school, the student goes to the guidance office to report that they have a concussion (or the parent calls the school).

Step 2: The student's guidance counsellor sends out an email to all of the student's teachers and coach to say the student is following the concussion protocol, which means no testing and the need to set reasonable goals and deadlines based on the student's stage of recovery.

Step 3: Becomes a conversation between the student, parent(s) and teacher(s) about what they can do. The goal is to get students back to full academic workload, including assignments and tests, without aggravating their symptoms. Students often fall behind, but the key is that teachers understand this, are flexible about deadlines, and once the student is ready, teachers are accommodating by giving the student time to catch up. Teachers have to exercise professional judgment and collaborate with the team.

Step 4: Medical sign-off for return-to-school and return-to-play. The student needs a doctor to sign the medical forms in the Green Folder to say the student is ready to return-to-school and sport.

Kids Rehabilitation Hospital

INTRODUCTION

HOW CAN YOU BE A CONCUSSION CHAMPION?

1) Build your knowledge

2 Create a supportive and concussion aware school culture

3 Know your role in facilitating and enabling successful return-to-school for students after a concussion

CONCLUSION

PLANNING TOOL

TOOL DEVELOPMENT PROCESS AND INFORMATION



Create a supportive and concussion aware school culture

What has changed since the

"Before the protocol, kids just tried

to struggle through and they couldn't

"Teachers and parents didn't have the

"Sometimes parents wouldn't even

call the school to report their child's

to school for fear of falling behind."

Even with the protocol in place, Bill

Crothers S.S. staff still deal with very

anxious parents who worry about their

"We have kids coming into the guidance

office who have headaches, don't feel

well and just want to put their heads

down on the table. Then we have to

call the parents to come and get them,"

says King-Taylor. Students can't return-

to-school until they are at Stage 4 of

the protocol and can do 20 minutes

of homework on their own without

Understanding the signs and symptoms of concussion is a new and evolving area of knowledge for students, parents,

teachers and coaches. Gaps in any area

of the team can lead to aggravation

of symptoms. Initial rest and then appropriate activity progression leads to

optimal recovery patterns.

aggravating their symptoms.

child missing school and they need to

convince them to keep them home.

concussion. They would tell their kid to

take a couple of days off then get back

out' and get through it."

knowledge. The mentality was 'tough it

advocate for themselves," says King-Taylor.

Green Folder protocol started?

Get the right people on board

Provide education for teachers, peers and families


Engage and empower teachers and staff

Example

Returning to school

When kids do come back to school, it may only be for half days initially before starting back fulltime. Concussed kids can go into the guidance office for a break at school because it's quiet. "I have a student right now who spends her photography class in guidance because the class is noisy and aggravates her symptoms," says King-Taylor. The student is currently excused from that class, but eventually she will have to go back and work with the teacher to figure out what she missed. "The teacher will have to re-work some things, maybe remove some assignments and make something else worth more. There are all sorts of ways that teachers can use their professional judgement to ensure the curriculum expectations of a course are met," says King-Taylor.





A specific example in History might be substituting a writing assignment with a photo essay. This reduces the cognitive load as well as time in front of a screen and keyboard.

Another substitution for this could also be an oral test instead of a written test. The oral test is not a regurgitation of knowledge, rather an exploration of the understanding of the concept from the student's perspective.

Daraius Bharucha Head, Department of History

Kids Rehabilitation Hospital

INTRODUCTION

HOW CAN YOU BE A CONCUSSION CHAMPION?

Build your knowledge

Create a supportive 2 and concussion aware school culture

Know your role 3 in facilitating and enabling successful return-to-school for students after a concussion

CONCLUSION

PLANNING TOOL

TOOL DEVELOPMENT PROCESS AND **INFORMATION**

Create a supportive and concussion aware school culture

Accommodating students

Bill Crothers S.S. students often spend

their weeknights at practice and their

weekends at tournaments, so teachers

and administrators always had to be more

flexible and accommodating with students

sport, when they realized they also needed

getting their school work done. Because

they were already accommodating for

to accommodate for concussion, they

"Media makes people more aware of

with it, how would a math teacher

accommodate? Or a history teacher?

With our departments, we have all the

other teachers who you can ask 'Have

you ever dealt with a concussed student

in your class?' The majority of them are

saying yes. Whereas in other schools,

it may not be the same frequency so

they really have to think about, 'How

would I accommodate? Or what would

I do?' Whereas here, it's 'Oh yeah, well

this is what I've done. I've changed this

assignment to do this or that."

concussion but in terms of really dealing

were already open to the idea.

when they return

Get the right

Provide education for teachers, peers and families Engage and empower teachers and staff

Example

"If you know that the student can't look at a screen or do research, you just have to think outside the box and think 'How can I still have the student work on this but in a way that isn't going to aggravate the symptoms?'" says King-Taylor.

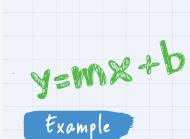
"You really have to know what aggravates or what they shouldn't be doing. The key base knowledge is really important. I always give the simple example of, you can't read the book but you can listen to the book – get it on audiobooks so you can still participate in class."

What is the ultimate goal of the Green Folder program?

The ultimate goal is to support students as they manage their concussion, without falling behind or having to extend their time in school.

"It's still a work in progress. We're not done. We're still trying to make things better. Even in the way that we might handle a certain case, I think we're getting a bit better with each case we handle," says King-Taylor.





Accommodations that we have used in Mathematics (after student is cleared for testing):

- 1. Small, guiet setting, with limited lighting.
- 2. Chunking of tests same content, but the test may be broken up into 2 or 3 parts and written over 2-3 days (at times, we even break it up by content to minimize the amount of strain – for example: graphing on one day ... solving on another ... word problems on another)
- 3. Free to take breaks while writing the tests.
- 4. If there is a unit with lots of formulas, we allow them a sheet of formulas.
- 5. Extended timelines for tests/assignments.
- **Bill Cheung**
- Head,
- Department of Mathematics

people on board

Holland Bloorview **Kids Rehabilitation Hospital**

INTRODUCTION

HOW CAN YOU BE A CONCUSSION CHAMPION?

Build your knowledge

Create a supportive and concussion aware school culture

Know your role (3) in facilitating and enabling successful return-to-school for students after a concussion

CONCLUSION

PLANNING TOOL

TOOL DEVELOPMENT PROCESS AND **INFORMATION**

Know your role in facilitating and enabling successful return-to-school for students after a concussion

School board, Principals, In-school committees and teams

Teachers and school staff. Before and after school care providers, Family


Student peers

Healthcare professionals

Know your role in facilitating and enabling successful return-to-school for students after a concussion

There are many different individuals who can be a **Concussion Champion** and help students return-to-school after a concussion. These individuals can include the school board staff, administrators (e.g. principals), teachers, families, student peers and healthcare professionals. It is important for you to be aware of what you and others can do to be a **Concussion Champion**.

The puzzle illustrates some of the different individuals who can be a **Concussion Champion**



* The education system roles have been adapted from the York Region District School Boards Board's Procedure #662.10 Concussion Management document.

25 | SCHOOLFirst: Enabling successful return-to-school for Canadian youth following a concussion

Review this list to see what your role is and what you can do to be a **Concussion** Champion. Know and understand the roles of others around you so you can work together to optimally support youth returning to school following a concussion.

Remember

Do not let a student or peer return to play if they have or think they have a concussion. Instead, encourage them to tell a trusted adult and get medical help.

Read this

To learn more about your role and the role of others, read Parachute Canada's 'Know your role' resource

Kids Rehabilitation Hospital

INTRODUCTION

HOW CAN YOU BE A CONCUSSION CHAMPION?

1) Build your knowledge

2) Create a supportive and concussion aware school culture

3 Know your role in facilitating and enabling successful return-to-school for students after a concussion

CONCLUSION

PLANNING TOOL

TOOL DEVELOPMENT PROCESS AND INFORMATION Know your role in facilitating and enabling successful return-to-school for students after a concussion

School board, Principals, In-school committees and teams Teachers and school staff, Before and after school care providers, Family Student peers Healthcare professionals



- Lead and support the development and implementation of concussion management and return-to-school policies and protocols
- Identify staff and provide resources to support concussion management and return-to-school initiatives
- Promote communication between the School Board and individual schools to ensure consistency when implementing concussion <u>policies</u> and protocols
- Provide professional development training opportunities to ensure that everyone understands concussion <u>policies</u> and protocols
- Support opportunities for research initiatives that will help to foster <u>policy</u> and protocol development, implementation and evaluation
- Share information about the concussion management and reintegration <u>policies</u> and protocols with all school staff, families, students and before and after school program providers at the beginning of the school year
- Provide ongoing opportunities for concussion education
- Support staff in pursuing further professional development opportunities such as attending concussion conferences and workshops
- Ensure that proper action is taken and <u>policies</u> and protocols are followed if a student has a concussion
- Maintain a file for the student that captures the student's information, details of their concussion and other relevant information
- Schedule and participate in an in-school team meeting to identify accommodations required for the student and ensure that the student and family participates in the meeting





- Determine the needs of the student and the required supports. Consider input from the family; recommendations from the physician or nurse practitioner; the student's academic, social and mental well-being; concussion symptoms and the concussion policy
- Share the summary of required supports with the appropriate individuals and keep a copy in the student's file
- Work with the student and family to come up with an <u>assessment</u> and evaluation plan
- Communicate the outcome of the in-school team meeting with the family and student
- Have follow-up meeting(s) as required if the needs of the student changes or if new information is provided
- Access school boards' social work and psychology resources (as needed) to support the wellbeing of the student and family

Kids Rehabilitation Hospital

INTRODUCTION

HOW CAN YOU BE A CONCUSSION CHAMPION?

1) Build your knowledge

2) Create a supportive and concussion aware school culture

3 Know your role in facilitating and enabling successful return-to-school for students after a concussion

CONCLUSION

PLANNING TOOL

TOOL DEVELOPMENT PROCESS AND INFORMATION



Know your role in facilitating and

enabling successful return-to-school

for students after a concussion

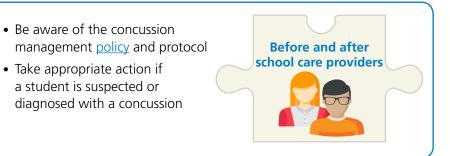
- Participate in concussion management training
- Take appropriate action (as outlined by the school's protocol) if a student is suspected to have a concussion (e.g. student supervised until picked up a family member)

School board, Principals,

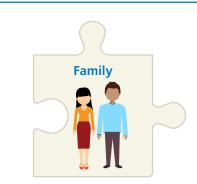
In-school committees

and teams

- Take appropriate action (as outlined by the school's protocol) if a student is diagnosed with a concussion
- If a physician or nurse practitioner has indicated that a student does not have a concussion, allow the student to resume regular learning and physical activities
- Know and understand:
- strategies to minimize the risk of concussion
- signs and symptoms of concussion
- steps to follow if a student is suspected to have a concussion
- concussion management policies and protocols for guiding the students' return-to-school and physical activity after a diagnosed concussion
- Only a physician or nurse practitioner can diagnose a concussion



Teachers and school staff, Before and after school care providers, Family Student peers Healthcare professionals



- Inform the school if their child has a concussion or is experiencing symptoms of a concussion
- If their child has a suspected concussion:
 - know that the child will be removed from physical activity even if the student states that they are feeling better
 - arrange to pick up the child
 - understand that their child should be examined by a physician or nurse practitioner as soon as possible and that the school's concussion management protocol should be completed
- Understand that their child should rest and be monitored for 24-48 hours, as signs and symptoms may take hours or days to appear
- Communicate with the school team as much as possible. Share medical updates, determine appropriate school <u>supports</u> and share observations throughout the recovery process
- Understand that if no concussion is diagnosed, the student may resume regular learning and physical activities unless symptoms reappear
- Know that the student will follow the concussion management protocol as outlined by the school

Kids Rehabilitation Hospital

INTRODUCTION

HOW CAN YOU BE A CONCUSSION CHAMPION?



Student peers can also be a **Concussion Champion** and help with reintegrating a friend with a concussion back into school. Support students by sharing these important points with them:



Student peers

Healthcare professionals

The role of student peers: How to help your student be a good friend to a peer with a concussion

School board, Principals,

In-school committees

and teams



Build your knowledge

Create a supportive and concussion aware school culture

Know your role 3 in facilitating and enabling successful return-to-school for students after a concussion

CONCLUSION

PLANNING TOOL

TOOL DEVELOPMENT PROCESS AND **INFORMATION**



Know your role in facilitating and

enabling successful return-to-school

for students after a concussion

- Encourage your peer to tell their school office and/or coach if they have or think they have a concussion. It is important for them to stop doing their activity and seek medical attention immediately. Waiting to seek help can prolong their recovery process and continuing to participate in sports/risky activities may put a student at risk for a second concussion which may damage their brain more.
- Help to educate other students and school staff about concussion. A student who has a concussion can appear normal to their student peers and teacher(s). People may not believe they have symptoms when they really do. It is hard for others to understand that your friend with a concussion can only do quiet activities or may need some special accommodations to help them to start to get better.
- Sometimes bullying can happen, especially when other school peers don't understand what a concussion is, the recovery process or why special accommodations are needed. Bullying is not okay and be sure to tell an adult and/or teacher if bullying is taking place.
- Reassure and support your friend throughout their recovery process. Experiencing a concussion and going through the recovery process can be difficult and challenging. They may feel isolated, nervous or scared. Having support and reassurance from their peers at school can make a big difference.



Kids Rehabilitation Hospital

INTRODUCTION

HOW CAN YOU BE A CONCUSSION CHAMPION?

The role of healthcare professionals in helping a student return-to-school

It is important for you to know and understand the role of healthcare professionals and how you can work with them to help a student with concussion. Here are some things you should know:

School board, Principals,

In-school committees

and teams



Healthcare

Student

Build your knowledge

Create a supportive and concussion aware school culture

Know your role 3 in facilitating and enabling successful return-to-school for students after a concussion

CONCLUSION

PLANNING TOOL

TOOL DEVELOPMENT PROCESS AND **INFORMATION**



Know your role in facilitating and

enabling successful return-to-school

for students after a concussion

- It is important for healthcare professionals to lead a teamcommunication approach to provide the best outcomes in the shortest time possible for a student with a concussion.
- The student needs to have an official diagnosis of a concussion from a medical doctor or nurse practitioner. It is beneficial to seek medical care from someone who has experience in working with youth with concussion. These healthcare professionals diagnose a concussion by asking the student about their injury and symptoms, combined with other medical assessments.

• Healthcare professionals should provide education to the student and family, complete return-to-school and play paperwork, and provide any additional information to support the student upon their return-to-school. Concepts of rest and how to return-to-

school and activity in a gradual fashion are key.

Teachers and school staff.

Before and after school

care providers, Family



• A complete return-to-school must happen before returning to play, sports or risky activities where another concussion could take place. The school principal should be advised that the student has a temporary disability and cannot do all the things they were able to do in the way they could normally until symptoms have improved. At this point, the healthcare professionals may request appropriate supports to be made for the student at school so that return-to-school happens safely. Work with the student, family and healthcare professionals to adjust supports to meet the student's abilities during their recovery.





Are you a healthcare professional looking for a way to communicate with the student's educator about their concussion diagnosis, needs or medical clearance? Try these templates:

medical assessment letter

• medical clearance letter

Holland Bloorview Kids Rehabilitation Hospital

INTRODUCTION

HOW CAN YOU BE A **CONCUSSION CHAMPION?**

Build your knowledge

Create a supportive and concussion aware school culture

Know your role 3 in facilitating and enabling successful return-to-school for students after a concussion

CONCLUSION

PLANNING TOOL

TOOL DEVELOPMENT PROCESS AND **INFORMATION**

CONCLUSION

By using the information provided, you and others in the education system can:



Build your knowledge



Create a supportive and concussion aware school culture

Know your role in facilitating and enabling successful return-to-school for students after a concussion

Use the planning tool to reflect on how you can be a **Concussion Champion** and how you will apply the information, tools and resources provided to your daily practices in your school board, school or classroom. In doing so, you can support successful return-to-school for youth after a concussion. Together, we can help youth impacted by concussion do the things they need, want and love to do.

INTRODUCTION

HOW CAN YOU BE A CONCUSSION CHAMPION?

1 Build your knowledge

2) Create a supportive and concussion aware school culture

3 Know your role in facilitating and enabling successful return-to-school for students after a concussion

CONCLUSION

PLANNING TOOL

TOOL DEVELOPMENT PROCESS AND INFORMATION



Print and complete this planning tool at the beginning of each semester. Make a list under each heading of what steps you will take to be a kids **Concussion Champion**.



1 will build my concussion knowledge by:

2 I can help create a supportive and concussion aware school culture by:

3 My role in helping students to return-to-school after concussion is to:

INTRODUCTION

HOW CAN YOU BE A CONCUSSION CHAMPION?

1) Build your knowledge

2 Create a supportive and concussion aware school culture

3 Know your role in facilitating and enabling successful return-to-school for students after a concussion

CONCLUSION

PLANNING TOOL

TOOL DEVELOPMENT PROCESS AND INFORMATION

TOOL DEVELOPMENT PROCESS AND INFORMATION

SCHOOLFirst development

The SCHOOLFirst tool was developed by an interdisciplinary team and in consultation with key stakeholders with experience in supporting students to reintegrate and return-to-school after a concussion. The development process involved the following steps:

Qualitative research study

- A qualitative research study of school staff, students, families and healthcare professionals who have engaged in a postconcussion return-to-school process was conducted.
- Semi-structured interviews with teachers, students, family members and healthcare professionals were completed to gain insight into individual experiences with the return-toschool process.
- Interview data were synthesized and analyzed to generate themes.
- These themes acted as principles for which the content and design of this tool were based.

Information

- Evidence in pediatric concussion and on concussion management, specifically how to optimize the return-to-school process, is evolving.
- To build this tool, we:
 - reviewed evidence in the form of consensus statements and clinical practice guidelines
 - leveraged the expert opinion and collective experiences of healthcare professionals, knowledge translation experts, and teachers with experience in concussion and the returnto-school process

Stakeholder review

 Feedback from targeted stakeholders with expertise in concussion and return-to-school was obtained to ensure that different perspectives were captured and that the tool would meet user needs.

An integrated knowledge translation approach⁹ was taken to develop the SCHOOLFirst tool. This involved engaging multiple stakeholders throughout the different phases of the work to ensure that the user's (education community) needs were being met. The stakeholders helped to inform the content, organization and build of this tool, resulting in a multimodal (i.e. video, text, images, links to resources, case studies, tools) product that is truly user-driven and user-focused.

Kids Rehabilitation Hospital

INTRODUCTION

HOW CAN YOU BE A CONCUSSION CHAMPION?

1) Build your knowledge

2 Create a supportive and concussion aware school culture

3 Know your role in facilitating and enabling successful return-to-school for students after a concussion

CONCLUSION

PLANNING TOOL

TOOL DEVELOPMENT PROCESS AND INFORMATION



SCHOOLFirst development team

Team

Nick Reed, PhD, MScOT, OT Reg. (Ont.), Associate Professor, Department of Occupational Science and Occupational Therapy, Member, Rehabilitation Sciences Institute, University of Toronto; Adjunct Scientist, Bloorview Research Institute, Holland Bloorview Kids Rehabilitation Hospital

James Carson MD, Dip. Sport Med, CCFP(SEM), FCFP, Associate Professor, Faculty of Medicine, University of Toronto

Alexandra Cogliano, MScOT, OT Reg. (Ont)., Research Coordinator, Bloorview Research Institute, Holland Bloorview Kids Rehabilitation Hospital

Stephanie Cowle, BA, Manager, Knowledge Translation, Parachute

Barbara Csenge, BA, BEd, MSc, Educational Consultant, Barbara Csenge Consulting

Pamela Fuselli, MSc, President & CEO, Parachute

Becky Green, BPHE, BEd, MEd, Superintendent of Education, Student Achievement and School Operations, York Region District School Board

Dayna Greenspoon, MScOT, OT Reg. (Ont)., Research Coordinator, Bloorview Research Institute, Holland Bloorview Kids Rehabilitation Hospital

Allia Karim, MA, President, Reserca

Pauline King-Taylor, BPHE, BEd, Former Head of Guidance and Career Education, Bill Crothers Secondary School, York Region District School Board

Christine Provvidenza, MSc, R.Kin, Knowledge Translation Specialist, Holland Bloorview Kids Rehabilitation Hospital



SCHOOLFirst contributors

The SCHOOLFirst tool was jointly produced by researchers, healthcare professionals, knowledge translation experts, school administrators and staff, family members and youth. The team would like to thank and acknowledge the York Region District School Board for their collaboration. The team would like to recognize the following individuals for their contributions to the co-creation of this tool: Laura Thompson (Occupational Therapist, Holland Bloorview Kids Rehabilitation Hospital, Toronto, ON), Sarah Keenan (Life Skills Coach, Holland Bloorview Kids Rehabilitation Hospital, Toronto, ON), Kasandra Tinoco (student), Dr. Sari Kraft (Sport Medicine Physician, Sports Medicine Specialists, Toronto, ON), Maddy Hearne (Holland Bloorview Ambassador, Holland Bloorview Kids Rehabilitation Hospital, Toronto, ON).

SCHOOLFirst information

Conflict of interest declaration

Members of the SCHOOLFirst development team (NR, CP, BC) have authored some of the resources that are linked out to in this document. These resources are available to the public at no cost. The other contributors have no conflict of interest to declare.

Funding

The SCHOOLFirst tool was funded by the Public Health Agency of Canada.

How to cite this document

Provvidenza, C., Greenspoon, D., Carson, J., Csenge, B., Karim, A., King-Taylor, P., Cogliano, A., Cowle, S., Fuselli, P. and Reed, N. (2019). SCHOOLFirst: Enabling successful return-to-school for Canadian youth following a concussion. Holland Bloorview Kids Rehabilitation Hospital. Toronto: ON.

Copyright

© 2019 Holland Bloorview Kids Rehabilitation Hospital

INTRODUCTION

HOW CAN YOU BE A CONCUSSION CHAMPION?

1) Build your knowledge

2) Create a supportive and concussion aware school culture

3 Know your role in facilitating and enabling successful return-to-school for students after a concussion

CONCLUSION

PLANNING TOOL

TOOL DEVELOPMENT PROCESS AND INFORMATION

User consideration

SCHOOLFirst is a compilation of information and resources to assist the education community in supporting students with the reintegration and return-to-school after a concussion. This tool was developed to assist the education community with 'how' to support students with concussion when returning to school. While great effort has been made to ensure the accuracy and currency of the content of the SCHOOLFirst tool at the time of its publication, the completeness or accuracy of the information cannot be guaranteed. Many of the resources and research reach different conclusions; in particular, the stages of recovery differ across authors and groups who have published in this field. The reader may see different recommendations used because the field of pediatric concussion is young, growing and not yet standardized. As such, the education community are required to exercise their own judgment in using and applying the information in the SCHOOLFirst tool, and must consider the individual student's needs, relevant circumstances and local school context when using the information.

The views expressed herein do not necessarily represent the views of the Public Health Agency of Canada.

Contact information

Nick Reed, PhD, MScOT, OT Reg. (Ont.) Associate Professor, Department of Occupational Science and Occupational Therapy Member, Rehabilitation Sciences Institute University of Toronto Adjunct Scientist, Bloorview Research Institute Holland Bloorview Kids Rehabilitation Hospital

Rehabilitation Sciences Building, University of Toronto 160-500 University Avenue, Rm. 936 Toronto, Ontario, M5G 1V7 <u>nick.reed@utoronto.ca</u> Follow @DrNickReed

Holland Bloorview

Holland Bloorview Kids Rehabilitation Hospital is Canada's largest children's rehabilitation hospital dedicated to improving the lives of children with disability. As a fully affiliated hospital with the University of Toronto, we are home to the Bloorview Research Institute and the Teaching and Learning Institute, allowing us to conduct transformational research and train the next generation of experts in childhood disability. For more information please visit www.hollandbloorview.ca

Parachute

Parachute is Canada's national charity dedicated to reducing the devastating impact of preventable injuries. Unintentional injury is the No. 1 killer of Canadians aged 1 - 34, where one child dies every nine hours. The financial toll is staggering, with injury costing the Canadian economy \$27 billion a year. Through education and advocacy, Parachute is working to save lives and create a Canada free of serious injuries.

Public Health Agency of Canada

The Public Health Agency of Canada empowers Canadians to improve their health. In partnership with others, its activities focus on preventing disease and injuries, promoting good physical and mental health, and providing information to support informed decision making. It values scientific excellence and provides national leadership in response to public health threats.









Occupational Science
 Occupational Therapy
 UNIVERSITY OF TORONTO

Kids Rehabilitation Hospital

INTRODUCTION

HOW CAN YOU BE A CONCUSSION CHAMPION?

1) Build your knowledge

- 2 Create a supportive and concussion aware school culture
- 3 Know your role in facilitating and enabling successful return-to-school for students after a concussion

CONCLUSION

PLANNING TOOL

TOOL DEVELOPMENT PROCESS AND INFORMATION

References

- 1. Lax ID, Paniccia M, Agnihotri S, Reed N, Garmaise E, Azadbakhsh M, et al. Developmental and gender influences on executive function following concussion in youth hockey players. Brain Inj. 2015;29(12):1409-19.
- Halstead ME, McAvoy K, Devore CD, Carl R, Lee M, Logan K. Returning to learning following a concussion. Pediatrics. 2013;132(5):948-57.
- McGrath N. Supporting the student-athlete's return to the classroom after a sport-related concussion. J Athl Train. 2010;45(5):492-98.
- McCrory P, Meeuwisse WH, Dvorák J, Aubry M, Bailes J, Broglio S, et al. Consensus Statement on Concussion in Sport-The 5th International Conference on Concussion in Sport Held in Berlin, October 2016. Br J Sports Med. 2017;51(11):838-47.
- Provvidenza C & Reed N. Concussion & You: A handbook developed for parents and kids. Toronto: ON, Holland Bloorview Kids Rehabilitation Hospital, 2015.
- <u>6.</u> Zemek R, Barrowman N, Freedman SB, Gravel J, Gagnon I, McGahem C, et al. Clinical risk score for persistent postconcussion symptoms among children with acute concussion in the ED. JAMA 2016;315:1014-25.
- 7. Gan C & Ballantyne M. Brain injury family intervention for adolescents: A solution-focused approach. Developmental Neurorehabilitation. 2016;38(3):231-41.
- Baldwin P, King G, Evans J, McDougall S, Tucker MA, Servais M. Solution-focused coaching in pediatric rehabilitation: An integrated model for practice. Phys Occup Ther Pediatr. 2013;33(4):467-83.
- 9. Andrews D, Fong G, Hackam D, Li L, Lynam MJ, Matthews M, et al. Guide to knowledge translation planning at CIHR: Integrated and end-of-grant approaches. Ottawa, ON: Canadian Institutes of Health Research, 2012.

